



11620 mm

11850 mm

3500 kg

3200 kg

2300 kg

1200 kg

350 kg

8100 mm

8040 mm

4600 daN

Back-up alarm Second hydraulic function on boom

Cab air conditioning

Rear hydraulic hook and mirror

Rotating beacon

Cooling fan reverser for cleaning purposes

Rear hydraulic connection

Trailer brake valve

Work light on boom

Set of blue lights for hen houses

Hydraulic lock of equipment

Yoke and electrical plug

Windscreen grill

Roof windscreen wiper

Transmission lock override

Weights

Performance

Rated capacity

Max. reach on tyres

Crowding force

Max. reach on stabilisers

Lifting height — on tyres

Lifting height — on stabilisers

Capacity (at max. height on stabilisers)

Capacity (at max. reach on stabilisers)

Capacity (at max. height on tyres)

Capacity (at max. reach on tyres)

Weight (unladen) 8240 kg

Traction

Standard tyres 400/70x20 150B
Low speed (forward/reverse) 0–7 km/h
High speed (forward/reverse) 0–30 km/h
Driving modes Direct drive / soft drive

Drive System

Transmission Hydrostatic with electronic regulation
Main drive 2-speed hydrostatic motor

Engine

Make / Model PERKINS / 1104D-44TA Turbo
Fuel / Cooling Diesel / Water
Rated power (DIN 6271) at 2200 RPM 74.5 kW (100 HP)
Maximum torque at 1400 RPM 410 Nm
Number of cylinders 4
Displacement 4.4 I

Hydraulic System

Pump type Gear pump with LS valve
Combined pump capacity 135 l/min
Working pressure 265 bar

Cycle Times

Lift time - no load	10.0 s
Lower time - no load	5.5 s
Telescope in time at max. reach - no load	11.5 s
Telescope in time at max. height - no load	11.5 s
Telescope out time at max. reach - no load	13.0 s
Telescope out time at max. height - no load	13.0 s

Brakes

Engine braking Hydrostatic
Parking and emergency brake Negative brake with hydraulic command

Fluid Capacities

9 / 8.1
8.5 l
140 l
77 l

Standard Features

Aggravating Movements Arrester (AMA) Hydrostatic transmission ROPS/FOPS operator cab

Heating, demisting and ventilation

Front and rear washer/wipers

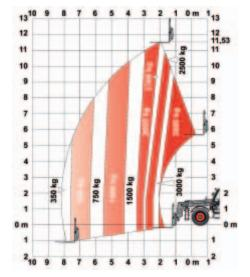
Suspension seat

Two-way hydraulic supply at the end of the boom

Narrow hook-up for mounting of the equipment Mechanical lock of the equipment

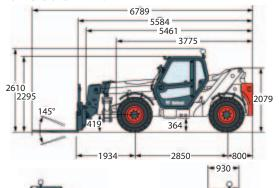
Load Charts

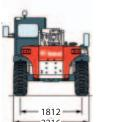
With forks and TITAN 400/70 x 20 tyres — on tyres

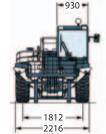


Dimensions

All dimensions in mm.







www.bobcat.eu



Specifications and design are subject to change without notice - Pictures of Bobcat units may show other than standard equipment.

